

6.0SMDJ Series

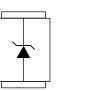
Surface Mount-6600W Transient Voltage Suppression Diodes

Description

The 6.0SMDJ series is designed specifically to protect sensitive electronic equipment from voltage transients induced by lightning and other transient voltage events.

Unidirectional

Bidirectional





Feature

- For surface mounted application to optimize board space
- Low profile package
- Built-in strain relief
- ➤ Typical maximum temperature coefficient △V_{BR}=0.1%×V_{BR}@25℃×△T
- Glass passivated chip junction
- 6600W peak pulse power capability at 10/1000µs waveform, repetition rate(duty cycles):0.01%
- Fast response time: typically less than 1.0ps from 0V to V_R min
- Excellent clamping capability
- Low incremental surge resistance
- High temperature soldering guaranteed:260°C/40 seconds at terminals

Maximum Ratings and Thermal Characteristics(T_A=25 $^{\circ}$ C unless otherwise noted)

Parameter	Symbol	Value	Unit
Peak Pulse Power Dissipation at $T_A{=}25^\circ\!\!\mathbb{C}$ by 10*1000µs waveform(Fig.1) (Note 1),(Note 2)	Рррм	6600	W
Power Dissipation on infinite heat sink at $\ T_A=50^\circ\!\mathbb{C}$	P _{M(AV)}	6.5	W
Peak Forward Surge Current,8.3ms Single Half Sine Wave (Note 3)	IFSM	350	А
Maximum Instantaneous Forward Voltage at 100A for Unidirectional only (Note 4)	VF	5.0	V
Operation Junction and Storage Temperature Range	T _J ,T _{STG}	-65 to 150	°C
Typical Thermal Resistance Junction to Lead	RuJL	15	°C/W
Typical Thermal Resistance Junction to Ambient	R _{uJA}	75	°C /W

Notes:

- 1. Non-repetitive current pulse , per Fig. 3 and derated above $T_A{=}50\,^\circ\!\mathbb{C}\,$ per Fig. 2.
- 2. Mounted on copper pad area of 0.31*0.31" (8.0*8.0mm) to each terminal.
- 3. Measured on 8.3ms single half sine wace or equivalent square wave for unidirectional device only, duty cycle=4 per minute maximum.

Rev.06.3

Applications

TVS device are ideal for the protection of I/O interfaces, V_{CC} bus and other vulnerable circuits used in telecom, computer industrial and consumer electronic application

Surface Mount-6600W Transient Voltage Suppression Diodes

6.0SMDJ Series

Electrical characteristics per line@25°C(unless otherwise specified)

Part Number (Uni)	Part Number (Bi)	Reverse Stand off Voltage V _R	Vol V _{BR}	kdown tage @ Ι _Τ V)	Test Current Ι _Τ	Maximum Clamping Voltage Vc	Maximum Peak Pulse Current	Maximum Reverse Leakage I _R @ V _R
		(V)	MIN	MAX	(mA)	@I _{PP} (V)	I _{PP} (А) (А)	(μΑ)
6.0SMDJ12A	6.0SMDJ12CA	12.0	13.30	14.70	10	19.9	331.00	800
6.0SMDJ13A	6.0SMDJ13CA	13.0	14.40	15.90	10	21.5	306.00	500
6.0SMDJ14A	6.0SMDJ14CA	14.0	15.60	17.20	10	23.2	284.00	200
6.0SMDJ15A	6.0SMDJ15CA	15.0	16.70	18.50	1	24.4	270.00	100
6.0SMDJ16A	6.0SMDJ16CA	16.0	17.80	19.70	1	26.0	253.00	50
6.0SMDJ17A	6.0SMDJ17CA	17.0	18.90	20.90	1	27.6	239.00	20
6.0SMDJ18A	6.0SMDJ18CA	18.0	20.00	22.10	1	29.2	226.00	10
6.0SMDJ20A	6.0SMDJ20CA	20.0	22.20	24.50	1	32.4	203.00	5
6.0SMDJ22A	6.0SMDJ22CA	22.0	24.40	26.90	1	35.5	185.00	5
6.0SMDJ24A	6.0SMDJ24CA	24.0	26.70	29.50	1	38.9	169.00	5
6.0SMDJ26A	6.0SMDJ26CA	26.0	28.90	31.90	1	42.1	156.00	5
6.0SMDJ28A	6.0SMDJ28CA	28.0	31.10	34.40	1	45.4	145.00	5
6.0SMDJ30A	6.0SMDJ30CA	30.0	33.30	36.80	1	48.4	136.00	5
6.0SMDJ33A	6.0SMDJ33CA	33.0	36.70	40.60	1	53.3	123.00	5
6.0SMDJ36A	6.0SMDJ36CA	36.0	40.00	44.20	1	58.1	103.00	5
6.0SMDJ40A	6.0SMDJ40CA	40.0	44.40	49.10	1	64.5	102.00	5
6.0SMDJ43A	6.0SMDJ43CA	43.0	47.80	52.80	1	69.4	95.00	5
6.0SMDJ45A	6.0SMDJ45CA	45.0	50.00	55.30	1	72.7	90.00	5
6.0SMDJ48A	6.0SMDJ48CA	48.0	53.30	58.90	1	77.4	85.00	5
6.0SMDJ51A	6.0SMDJ51CA	51.0	56.70	62.70	1	82.4	80.00	5
6.0SMDJ54A	6.0SMDJ54CA	54.0	60.00	66.30	1	87.1	75.00	5
6.0SMDJ58A	6.0SMDJ58CA	58.0	64.40	71.20	1	93.6	70.00	5
6.0SMDJ60A	6.0SMDJ60CA	60.0	66.70	73.70	1	96.8	68.00	5
6.0SMDJ64A	6.0SMDJ64CA	64.0	71.10	78.60	1	103.0	64.00	5
6.0SMDJ70A	6.0SMDJ70CA	70.0	77.80	86.00	1	113.0	58.00	5
6.0SMDJ75A	6.0SMDJ75CA	75.0	83.30	92.10	1	121.0	54.00	5
6.0SMDJ78A	6.0SMDJ78CA	78.0	86.70	95.80	1	126.0	52.00	5
6.0SMDJ85A	6.0SMDJ85CA	85.0	94.40	104.00	1	137.0	48.00	5

Surface Mount-6600W Transient Voltage Suppression Diodes

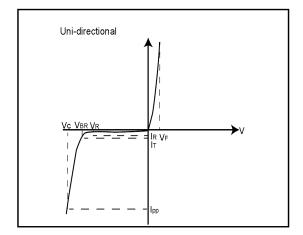
6.0SMDJ Series

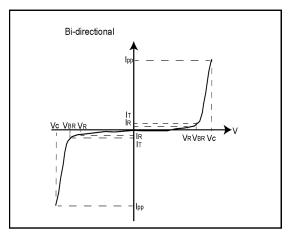
Part Number (Uni)	Part Number (Bi)	Reverse Stand off Voltage V _R	Volt V _{BR}	tage @ Ιτ /) MAX	Test Current I _T (mA)	Maximum Clamping Voltage Vc @Ipp	Maximum Peak Pulse Current IPP (A)	Maximum Reverse Leakage I _R @ V _R (µA)
6.0SMDJ90A	6.0SMDJ90CA	90.0	100.00	111.00	1	146.0	45.00	5
6.0SMDJ100A	6.0SMDJ100CA	100.0	111.00	123.00	1	162.0	40.00	5
6.0SMDJ110A	6.0SMDJ110CA	110.0	122.00	135.00	1	177.0	37.00	5
6.0SMDJ120A	6.0SMDJ120CA	120.0	133.00	147.00	1	193.0	34.00	5
6.0SMDJ130A	6.0SMDJ130CA	130.0	144.00	159.00	1	209.0	31.00	5
6.0SMDJ150A	6.0SMDJ150CA	150.0	167.00	185.00	1	243.0	27.00	5
6.0SMDJ160A	6.0SMDJ160CA	160.0	178.00	197.00	1	259.0	25.00	5
6.0SMDJ170A	6.0SMDJ170CA	170.0	189.00	209.00	1	275.0	24.00	5

For bidirectional type having VR of 10 volts and less, the IR limit is double.

For parts without A the VBR is ±10% and VC is 5% higher than with A parts.

I-V Curve Characteristics





PPP Peak Pulse Power -- Max power dissipation

 V_R Stand-off Voltage -- Maximum voltage that can be applied to the TVS without operation

VBR Breakdown Voltage -- Maximum current that flows though the TVS at a specified test current (IT)

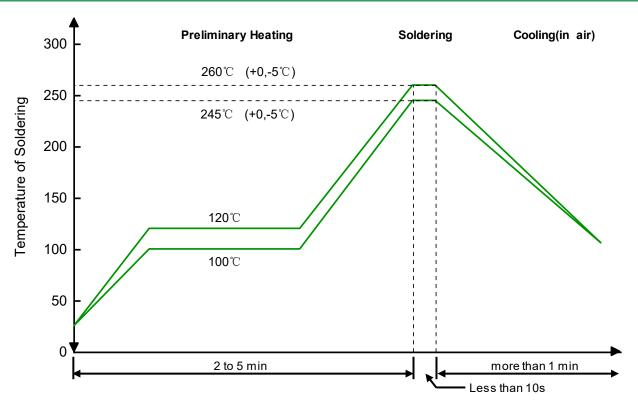
Vc Clamping Voltage -- Peak voltage measured across the suppressor at a specified lppm (peak impulse current)

 I_{R} Reverse Leakage Current -- Current measured at VR

V_F Forward Voltage Drop for Uni-directional

Surface Mount-6600W Transient Voltage Suppression Diodes 6.0SM

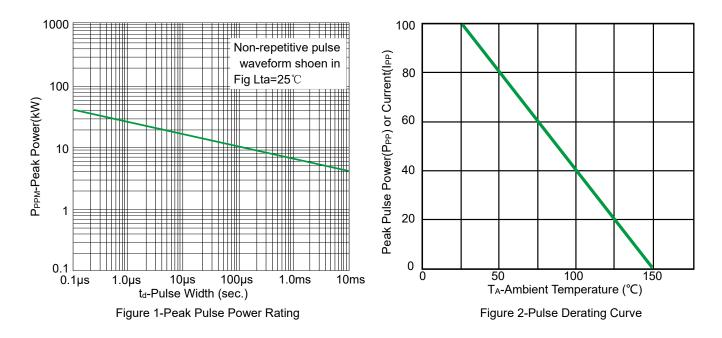
6.0SMDJ Series

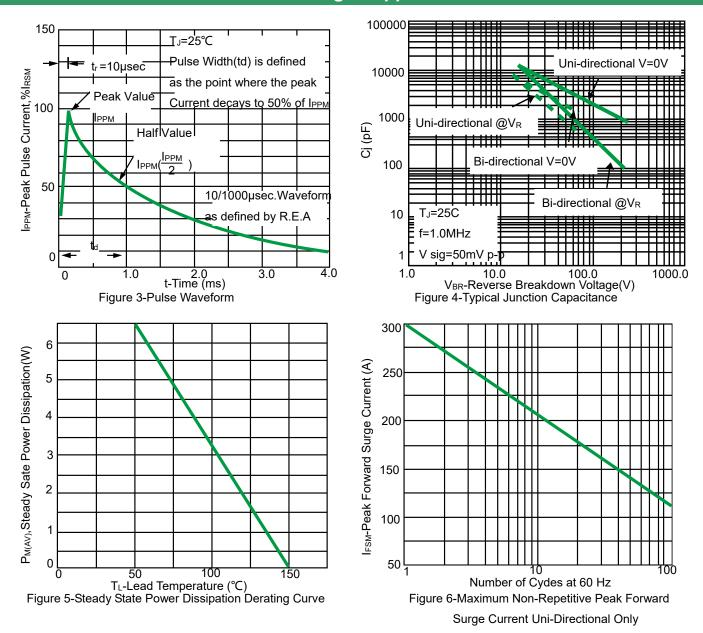


Remark: Pb free for 260°C; Pb for 245°C.

Solder Reflow Recommendation

Ratings and Characteristic Curves $T_A=25^{\circ}C$ unless otherwise noted

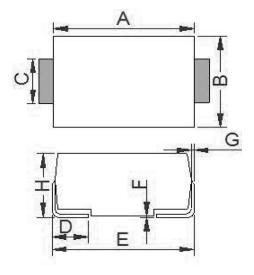




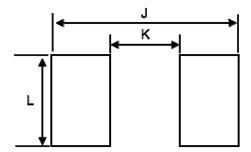
Surface Mount-6600W Transient Voltage Suppression Diodes

6.0SMDJ Series

Product dimension(SMC(DO214AB))



Direc	Dim		Millimeters		
Dim	MIN	MAX	MIN	MAX	
А	0.260	0.280	6.60	7.11	
В	0.220	0.244	5.59	6.20	
С	0.108	0.126	2.75	3.20	
D	0.030	0.060	0.76	1.52	
Е	0.304	0.320	7.71	8.13	
F	0.002	0.008	0.051	0.203	
G	0.006	0.012	0.15	0.31	
Н	0.081	0.108	2.06	2.75	
J	0.320	-	8.12	-	
К	-	0.185	-	4.69	
L	0.121	-	3.07	-	





Ordering information

Device	Package	Shipping
6.0 SMDJ Series	SMC(DO214AB)	500 / Tape & Reel

IMPORTANT NOTICE

(P) and Prisemi are registered trademarks of Prisemi Electronics Co., Ltd (Prisemi), Prisemi reserves the right to make changes without further notice to any products herein. Prisemi makes no warranty, representation or guarantee regarding the suitability of its products for any particular purpose, nor does Prisemi assume any liability arising out of the application or use of any product or circuit, and specifically disclaims any and all liability, including without limitation special, consequential or incidental damages. "Typical" parameters which may be provided in Prisemi data sheets and/or specifications can and do vary in different applications and actual performance may vary over time. All operating parameters, including "Typicals" must be validated for each customer application by customer's technical experts. Prisemi does not convey any license under its patent rights nor the rights of others. The products listed in this document are designed to be used with ordinary electronic equipment or devices, Should you intend to use these products with equipment or devices which require an extremely high level of reliability and the malfunction of with would directly endanger human life (such as medical instruments, aerospace machinery, nuclear-reactor controllers, fuel controllers and other safety devices), please be sure to consult with our sales representative in advance.

Website: http://www.prisemi.com For additional information, please contact your local Sales Representative. ©Copyright 2009, Prisemi Electronics is a registered trademark of Prisemi Electronics. All rights are reserved.



7