

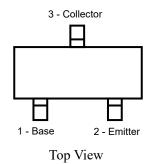
PPT523T503E0-2

PNP general purpose transistor

Feature

This device is Pb-Free, Halogen Free/BFR Free and RoHS compliant.

- Package: SOT-523
- Emitter -Base Breakdown Voltage 5V
- High DC current gain typical 380
- Low Saturation Voltage 200mV
- > 100mA continuous collector current
- > PNP switch transistor



Mechanical Characteristics

- Lead finish:100% matte Sn(Tin)
- Mounting position: Any
- Qualified max reflow temperature:260°C
- Device meets MSL 1 requirements
- Pure tin plating: 7 ~ 17 um
- ➢ Pin flatness:≤3mil

Electrical characteristics per line@25°C(unless otherwise specified)

Parameter	Symbol	Value	Units	
Collector-Emitter Breakdown Voltage	V (BR)CEO	-40	V	
Collector-Base Breakdown Voltage	V (BR)CBO	-50	V	
Emitter -Base Breakdown Voltage	V (BR)EBO	-5	V	
Collector Current	Ic	-100	mA	
Peak Collector Current	Ісм	-200	mA	
Peak Base Current	Івм	-100	mA	
Total Dissipation @25°C	P _{tot}	150	mW	
Storage Temperature	T _{stg}	-65~150	°C	
Max. Operating Junction Temperature	Tj	150	°C	
Thermal Characteristics				
Thermal Resistance From Junction to ambient(Note 1)	R _{th j-a}	833	K/W	

Note

1. Transistor mounted on an FR4 printed-circuit board.

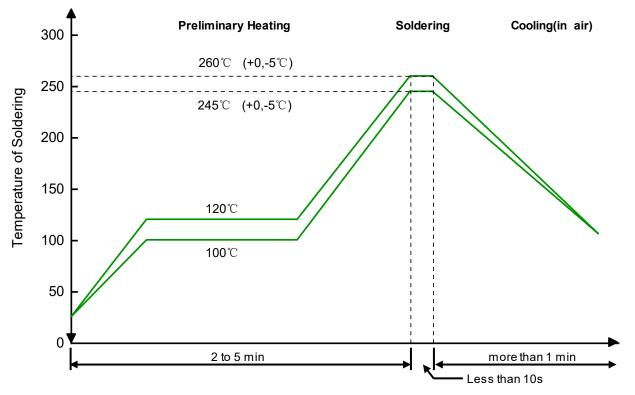
PNP general purpose transistor

PPT523T503E0-2

Absolute maximum rating@25°C

Parameter	Symbol	Conditions	Min.	Тур.	Max.	Units
Collector-Base Breakdown Voltage	ВVсво		-50			V
Collector-Emitter Breakdown Voltage	BV _{CEO}		-40			V
Emitter-Base Breakdown Voltage	BV _{EBO}		-5			V
Collector Cut-off Current (I _E =0)	I _{CBO}	V _{CB} =-30V			-0.1	μA
Emitter Cut-off Current(Ic=0)	I _{EBO}	V _{EB} =-4V			-0.1	μA
DC Current Gain	h _{FE}	Ic=-1mA,Vce=-6V	200		500	-
Collector-Emitter Saturation Voltage	V _{CE(sat)}	Ic=-50mA,I _B =-5mA	-		-200	mV
Base-Emitter Saturation Voltage	$V_{BE(sat)}$	I _C =-100mA,I _B =-10mA			-950	mV
Transition frequency	f⊤	V _{CE} =-12V,I _E =-2mA,f=100MHz	100			MHz
Output Capacitance	Cob	V _{CB} =-12V,I _E =0mA,f=1MHz			2.2	pF

Solder Reflow Recommendation

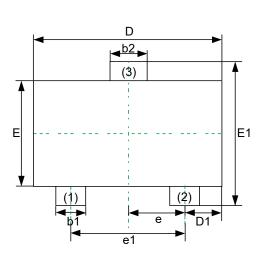


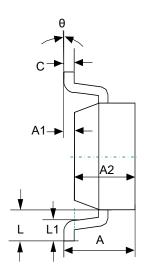
Remark: Pb free for 260°C; Pb for 245°C.

PPT523T503E0-2

PNP general purpose transistor

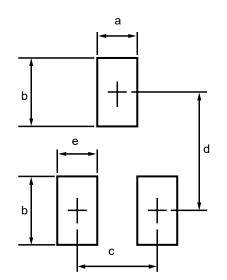
Product dimension (SOT-523)





Dim	Millim	neters	Inches		
Dim	MIN	МАХ	MIN	МАХ	
А	0.700	0.900	0.028	0.035	
A1	0.000	0.100	0.000	0.004	
A2	0.700	0.800	0.028	0.031	
b1	0.150	0.250	0.006	0.010	
b2	0.250	0.350	0.010	0.014	
с	0.100	0.200	0.004	0.008	
D	1.500	1.700	0.059	0.067	
D1	0.300	0.500	0.012	0.020	
E	0.700	0.900	0.028	0.035	
E1	1.450	1.750	0.057	0.069	
е	0.500TYP		0.020)TYP	
e1	0.900	1.100	0.035	0.043	
L	0.400REF		0.016REF		
L1	0.260	0.460	0.010	0.018	
θ	0°	8°	0°	8°	

PNP general purpose transistor

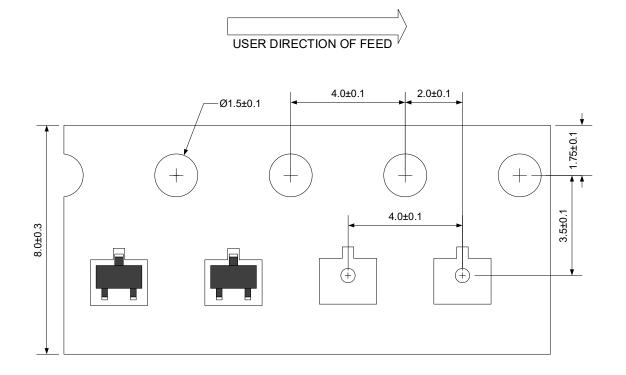


Dim	Millimeters		
	MIN	MAX	
а		0.5	
b		0.6	
с		1.0	
d		1.24	
е		0.4	

Ordering information

Device	Package	Shipping
PPT523T503E0-2	SOT-523 (Pb-Free)	3000 / Tape & Reel

Load with information





PPT523T503E0-2

IMPORTANT NOTICE

and **Prisemi** are registered trademarks of **Prisemi Electronics Co., Ltd** (Prisemi), Prisemi reserves the right to make changes without further notice to any products herein. Prisemi makes no warranty, representation or guarantee regarding the suitability of its products for any particular purpose, nor does Prisemi assume any liability arising out of the application or use of any product or circuit, and specifically disclaims any and all liability, including without limitation special, consequential or incidental damages. "Typical" parameters which may be provided in Prisemi data sheets and/or specifications can and do vary in different applications and actual performance may vary over time. All operating parameters, including "Typicals" must be validated for each customer application by customer's technical experts. Prisemi does not convey any license under its patent rights nor the rights of others. The products listed in this document are designed to be used with ordinary electronic equipment or devices, Should you intend to use these products with equipment or devices which require an extremely high level of reliability and the malfunction of with would directly endanger human life (such as medical instruments, aerospace machinery, nuclear-reactor controllers, fuel controllers and other safety devices), please be sure to consult with our sales representative in advance.

Website: http://www.prisemi.com For additional information, please contact your local Sales Representative. ©Copyright 2009, Prisemi Electronics Prisemi[®] is a registered trademark of Prisemi Electronics. All rights are reserved.