

Surface Mount Schottky Barrier Rectifier

Feature

- > Metal silicon junction, majority carrier conduction
- > For surface mounted applications
- ➤ Low power loss, high efficiency
- > High forward surge current capability
- ➤ For use in low voltage, high frequency inverters, free wheeling, and polarity protection applications



Mechanical Characteristics

> Package: SMC

➤ Terminals: Solderable per MIL-STD-750, Method 2026

> Approx. Weight: 0.22g / 0.0077oz

Electrical characteristics per line@25°C

Parameter	Symbol	Min.	Тур.	Max.	Units	Conditions
Forward voltage	V_{F}	-	-	0.7	V	I _F = 3A
Reverse current	I _R	-	-	0.5	mA	V _R = 60V

Absolute maximum rating@25°C

Parameter	Symbol	Value	Units
Reverse voltage (DC)	V_{RM}	60	V
Average rectified forward current	Io	3	Α
Peak Forward Surge Current 8.3 ms Single Half Sine Wave Superimposed on Rated Load	I _{FSM}	80	Α
Operating Junction temperature Range	T _J	-55 to 125	°C
Storage temperature	T _{STG}	-40 to 125	°C

Typical Characteristics

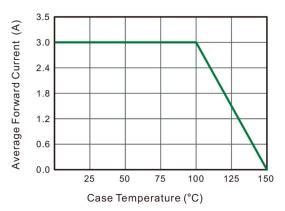


Fig.1 Forward Current Derating Curve

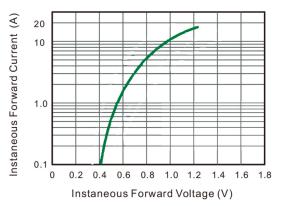


Fig.3 Typical Forward Characteristic

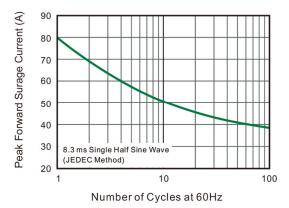


Fig.5 Maximum Non-Repetitive Peak Forward Surage Current

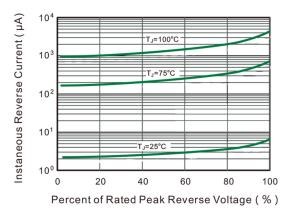


Fig.2 Typical Reverse Characteristics

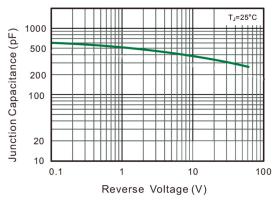


Fig.4 Typical Junction Capacitance

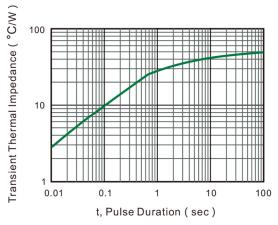
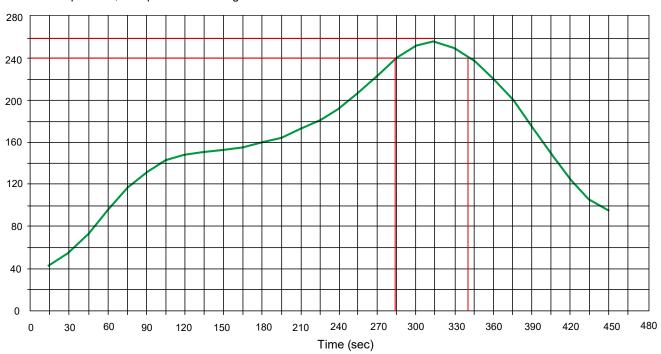


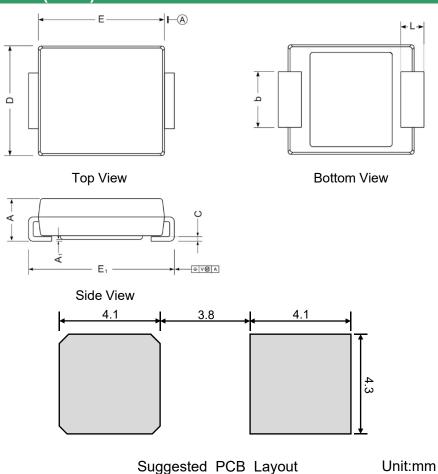
Fig.6- Typical Transient Thermal Impedance

Solder Reflow Recommendation

Peak Temp=257°C, Ramp Rate=0.802deg. °C/sec



Product dimension (SMC)



Dim	Millim	neters	Inches		
	Min	Max	Min	Max	
А	2.00	2.62	0.079	0.103	
E	6.50	7.00	0.256	0.276	
D	5.60	6.20	0.220	0.244	
E ₁	7.50	8.00	0.299	0.315	
A ₁	0.05	0.21	0.002	0.008	
С	0.15	0.31	0.006	0.012	
L	0.90	1.60	0.035	0.063	
b	2.75	3.25	0.108	0.128	

IMPORTANT NOTICE

and Prisemi are registered trademarks of Prisemi Electronics Co., Ltd (Prisemi), Prisemi reserves the right to make changes without further notice to any products herein. Prisemi makes no warranty, representation or guarantee regarding the suitability of its products for any particular purpose, nor does Prisemi assume any liability arising out of the application or use of any product or circuit, and specifically disclaims any and all liability, including without limitation special, consequential or incidental damages. "Typical" parameters which may be provided in Prisemi data sheets and/or specifications can and do vary in different applications and actual performance may vary over time. All operating parameters, including "Typicals" must be validated for each customer application by customer's technical experts. Prisemi does not convey any license under its patent rights nor the rights of others. The products listed in this document are designed to be used with ordinary electronic equipment or devices, Should you intend to use these products with equipment or devices which require an extremely high level of reliability and the malfunction of with would directly endanger human life (such as medical instruments, aerospace machinery, nuclear-reactor controllers, fuel controllers and other safety devices), please be sure to consult with our sales representative in advance.

Website: http://www.prisemi.com
For additional information, please contact your local Sales Representative.

©Copyright 2009, Prisemi Electronics

Prisemi is a registered trademark of Prisemi Electronics.

All rights are reserved.