


PSBD2FD40V1HT

Schottky Barrier Diode

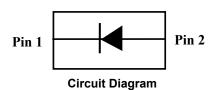
Feature

- Ultra Small mold type. (DFN1006-2L)
- Low IR
- High reliability.



Applications

Low current rectification



Construction

Silicon epitaxial planar



Mechanical Characteristics

- Mounting position: Any
- > Device meets MSL 1 requirements
- Qualified max reflow temperature:260°C
- DFN1006-2L without plating

Electrical characteristics per line@25℃

Parameter	Symbol	Min.	Тур.	Max.	Unit	Conditions
Forward voltage	VF	-	0.47	0.53	V	I⊧=500mA
Forward voltage	VF	-	0.53	0.60	V	I⊧=1A
Reverse current	I _R	-	-	40	μA	V _R =40V
Junction Capacitance	Cj	-	73.5	-	pF	V _R =0V f=1MHz

Schottky Barrier Diode

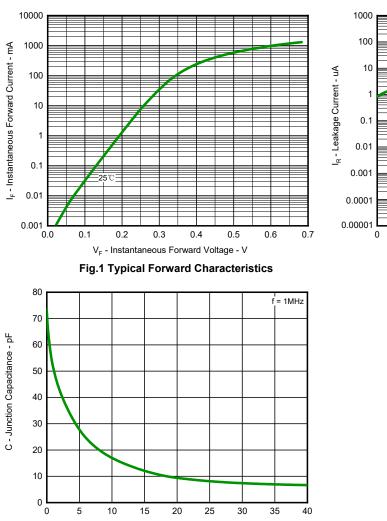
PSBD2FD40V1HT

Absolute maximum rating@25°C

Parameter	Symbol	limits	Unit
Reverse voltage (DC)	VR	40	V
Average rectified forward current	lo	1	A
Non-Repetitive Peak Forward Surge Current (8.3ms single half sine-wave superimposed on rated load)	IFSM	5	A
Operating Junction temperature Range	Tj	125	°C
Storage temperature	T _{stg}	-55 to 150	°C

Note1:FR-4 PCB, minimum recommended pad layout.

Typical Characteristics



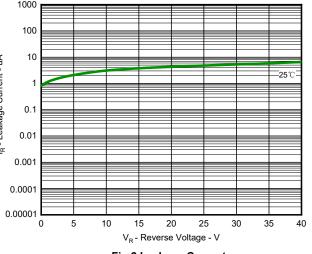


Fig 2.Leakage Current

5

10

15

20

V_R - Reverse voltage - V Fig 3.Capacitance vs. Reveres voltage

25

30

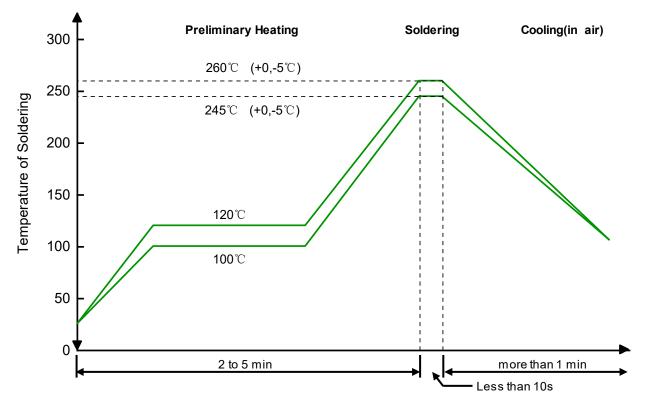
35

40

Schottky Barrier Diode

PSBD2FD40V1HT



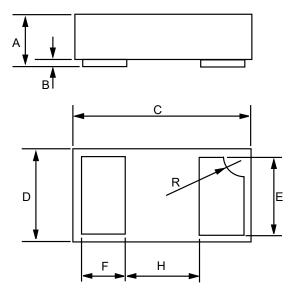


Remark: Pb free for 260°C; Pb for 245°C.

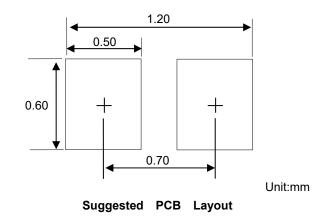
PSBD2FD40V1HT

Schottky Barrier Diode

Product dimension (DFN1006-2L)



Dim	Inc	hes	Millimeters		
	MIN	MAX	MIN	MAX	
А	0.017	0.020	0.44	0.498	
В	0.000	0.002	0.00	0.05	
С	0.037	0.043	0.95	1.08	
D	0.022	0.027	0.55	0.680	
E	0.016	0.020	0.40	0.50	
F	0.008	0.012	0.20	0.30	
н	0.015Typ.		0.40Тур.		
R	0.001	0.005	0.05	0.15	



Ordering information

Device	Package	Reel	Shipping
PSBD2FD40V1HT	DFN1006-2L (Pb-Free)	7"	10000 / Tape & Reel

IMPORTANT NOTICE

 (\mathcal{P}) and Prisemi are registered trademarks of Prisemi Electronics Co., Ltd (Prisemi), Prisemi reserves the right to make changes without further notice to any products herein. Prisemi makes no warranty, representation or guarantee regarding the suitability of its products for any particular purpose, nor does Prisemi assume any liability arising out of the application or use of any product or circuit, and specifically disclaims any and all liability, including without limitation special, consequential or incidental damages. "Typical" parameters which may be provided in Prisemi data sheets and/or specifications can and do vary in different applications and actual performance may vary over time. All operating parameters, including "Typicals" must be validated for each customer application by customer's technical experts. Prisemi does not convey any license under its patent rights nor the rights of others. The products listed in this document are designed to be used with ordinary electronic equipment or devices, Should you intend to use these products with equipment or devices which require an extremely high level of reliability and the malfunction of with would directly endanger human life (such as medical instruments, aerospace machinery, nuclear-reactor controllers, fuel controllers and other safety devices), please be sure to consult with our sales representative in advance.

> Website: http://www.prisemi.com For additional information, please contact your local Sales Representative. ©Copyright 2009, Prisemi Electronics Prisemi® is a registered trademark of Prisemi Electronics. All rights are reserved.